

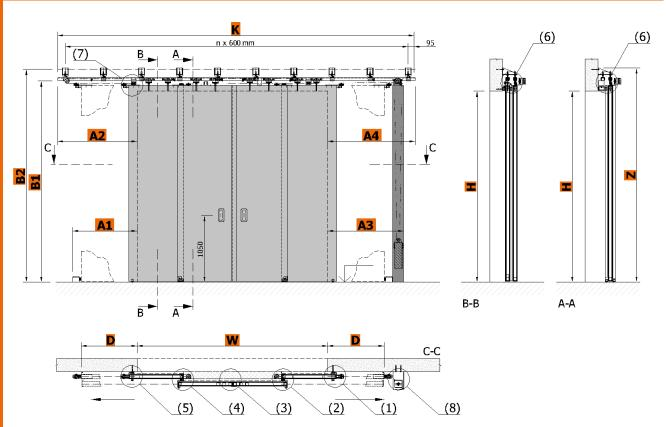


TECHNICAL DATA SHEET SLIDING TELESKOPIC FIRE GATES DOUBLE LEAF SGS-T EI 60

Technical data sheets serve to determine the basic space requirements of sliding telescopic fire gates. Other dimensions or atypical demands can be solved upon request.

SGS-T (2+2) EI 60

COUNTERWEIGHT



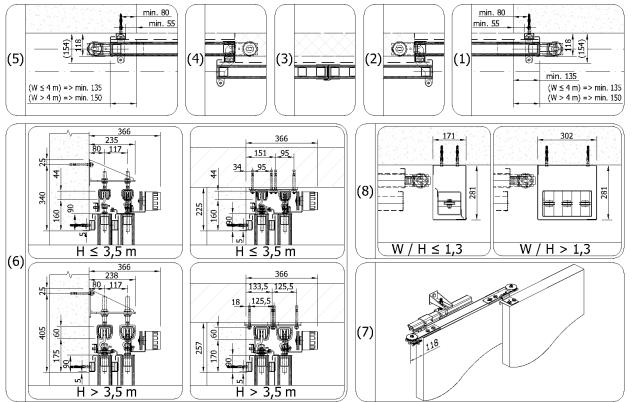
W	opening width [mm]		Н	opening height [mm]
D	gate range	=	W/4 + min. 135 mm	
A1	floor stop	=	D + 130 mm	
A2	overlap from edge of open.	=	D + min. 118 mm	
A3	overlap from edge of open.	=	$(W / H \le 1,3) => D + min.3$	310 mm; (W / H > 1,3) => D + min. 440 mm
A4	overlap from edge of open.	=	min. A3	
K	length of rail	=	A2 + W + A4	
B1	height of rail from floor	=	(H ≤ 3,5 m) => H + 165 mn	n; (H > 3,5 m) => H + 175 mm
B2	axis of fixing system	=	(H ≤ 3,5 m) => H + 340 mn	n; (H > 3,5 m) => H + 405 mm
Z	overall height without cover	=	(H ≤ 3,5 m) => H + 365 mn	n; (H > 3,5 m) => H + 430 mm
E	edge of steel structure	=	min. A1	

Average weight of gate leaf = 50 kg/m^2

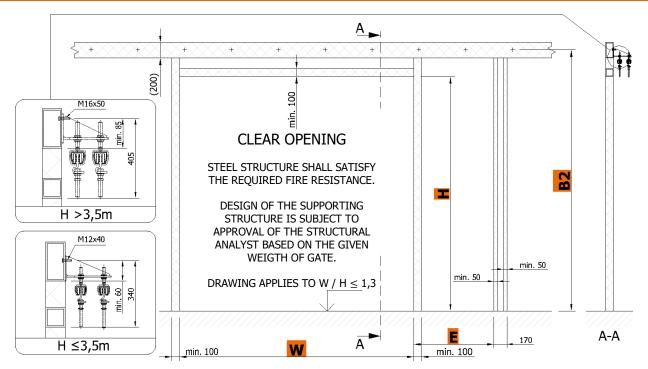
ten 🛞 PKPO

Q





Minimum required dimensions of steel structure



Construction readiness of the opening is secured by the customer according to the requirements of the contractor and depending on the type of jamb and lintel of the opening.

Anchor brackets can be fixed with anchor bolts (concrete, solid brick), or to anchor targets with bolts through wall (foam silicate, gas silicate or breeze (hollow) blocks), or to prepared steel structure with appropriate fire resistance (plasterboard wall, sandwich panels etc.). It is necessary to respect the flatness of the wall and the floor with a tolerance of max. 3 mm/m.

Technical changes reserved.

Q

Člen