

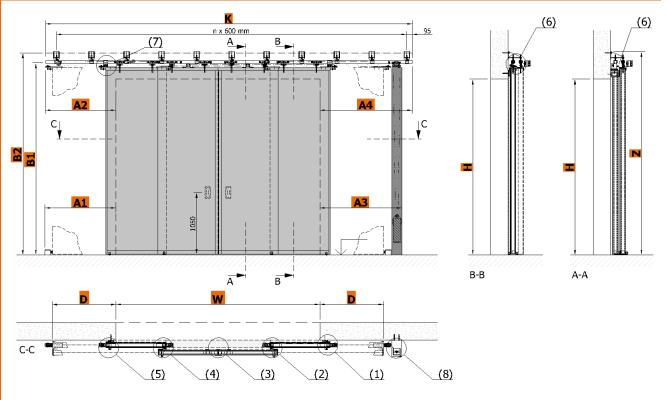


TECHNICAL DATA SHEET SLIDING TELESKOPIC FIRE GATES DOUBLE LEAF SGS-T EI 120

Technical data sheets serve to determine the basic space requirements of sliding telescopic fire gates. Other dimensions or atypical demands can be solved upon request.

SGS-T (2+2) EI 120

COUNTERWEIGHT

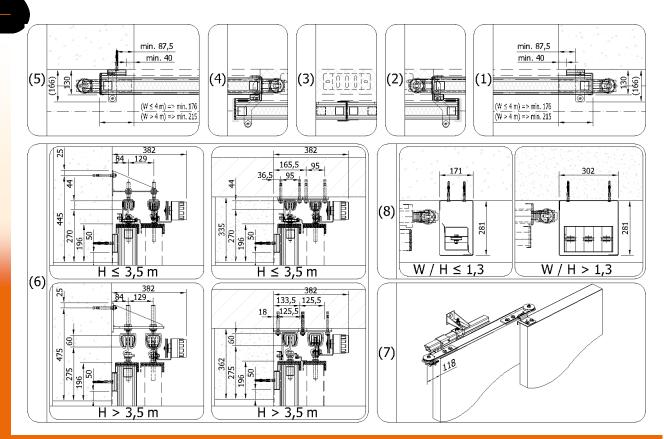


W	opening width [mm]		Н	opening height [mm]
D	gate range	=	W/4 + min. 217 mm	
A1	floor stop	=	D + 130 mm	
A2	overlap from edge of opening	=	D + min. 118 mm	
A3	overlap from edge of opening	=	(W / H ≤ 1,3) => D + min. 310 mm; (W / H > 1,3) => D + min. 440mm	
A4	overlap from edge of opening	=	min. A3	
К	length of rail	=	A2 + W + A4	
B1	height of rail from floor	=	(H ≤ 3,5 m) => H + 270 mm; (H > 3,5 m) => H + 275 mm	
B2	axis of fixing system	=	(H ≤ 3,5 m) => H + 445 mm; (H > 3,5 m) => H + 475 mm	
Z	overall height without cover	=	(H ≤ 3,5 m) => H + 470 mm; (H > 3,5 m) => H + 500 mm	
Ε	edge of steel structure	=	min. A1	

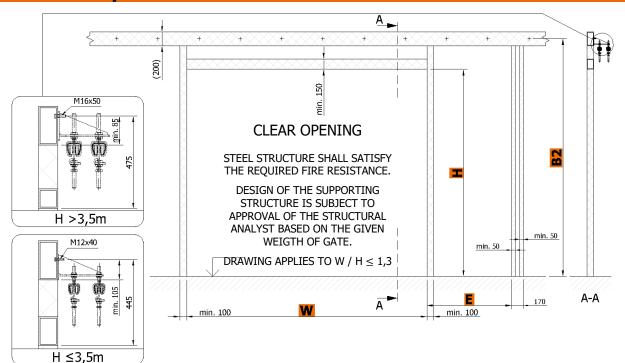
Average weight of gate leaf = 70 kg/m²

-

Člen



Minimum required dimensions of steel structure



Construction readiness of the opening is secured by the customer according to the requirements of the contractor and depending on the type of jamb and lintel of the opening.

Anchor brackets can be fixed with anchor bolts (concrete, solid brick), or to anchor targets with bolts through wall (foam silicate, gas silicate or breeze (hollow) blocks), or to prepared steel structure with appropriate fire resistance (plasterboard wall, sandwich panels etc.). It is necessary to respect the flatness of the wall and the floor with a tolerance of max. 3 mm/m

Technical changes reserved.

Would you like to know more? Contact us.

-

Člen