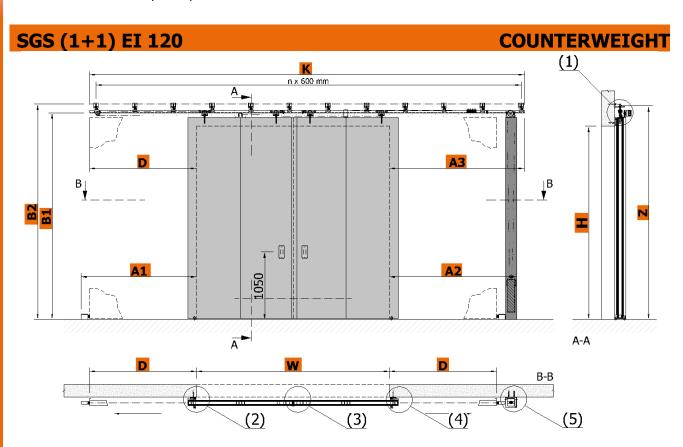




TECHNICAL DATA SHEET DOUBLE LEAF SLIDING FIRE GATES SGS (1+1) EI 120

Technical data sheets serve to determine the basic space requirements of sliding fire gates. Other dimensions or atypical demands can be solved upon request.

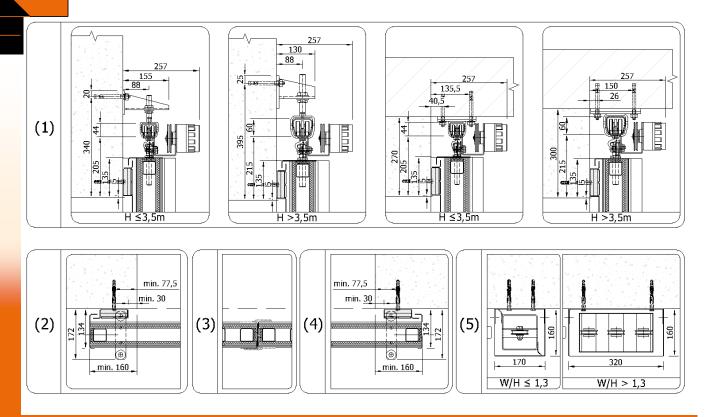


W	opening width [mm]			Н	opening height [mm]
D	gate range	= W/2 + min. 160 mm			
A1	floor stop	= D + 130 mm			
A2	covering of counterweight	= D + min. 300 applies to (W / H ≤ 1,3)			
А3	overlap from edge of opening	= min. A2			
Ε	edge of steel structure	=	min. A1		
K	length of rail	=	D + W + A3 mm		
B1	height of rail from floor	=	(H ≤ 3,5 m) => H	+ 205 mr	n; (H > 3,5 m) => H + 215 mm
B2	axis of fixing system	=	(H ≤ 3,5 m) => H	+ 340 mr	n; (H > 3,5 m) => H + 395 mm
Z	overall height without cover	=	(H ≤ 3,5 m) => H	+ 360 mr	n; (H > 3,5 m) => H + 420 mm

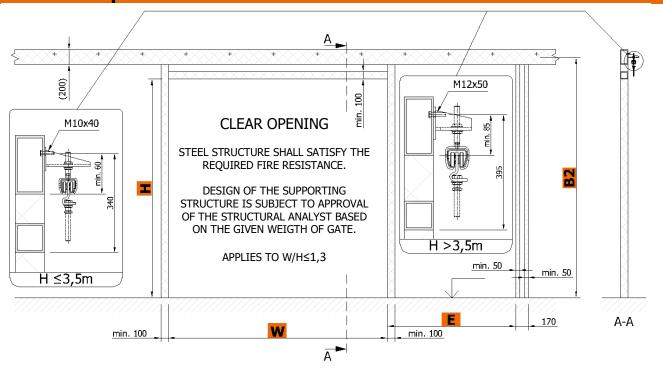




Average weight of gate leaf = 70 kg/m^2



Minimum required dimensions of steel structure



Construction readiness of the opening is secured by the customer according to the requirements of the contractor and depending on the type of jamb and lintel of the opening.



Anchor brackets can be fixed with anchor bolts (concrete, solid brick), or to anchor targets with bolts through wall (foam silicate, gas silicate or breeze (hollow) blocks), or to prepared steel structure with appropriate fire resistance (plasterboard wall, sandwich panels etc.). It is necessary to respect the flatness of the wall and the floor with a tolerance of max. 3 mm/m.

Technical changes reserved.

